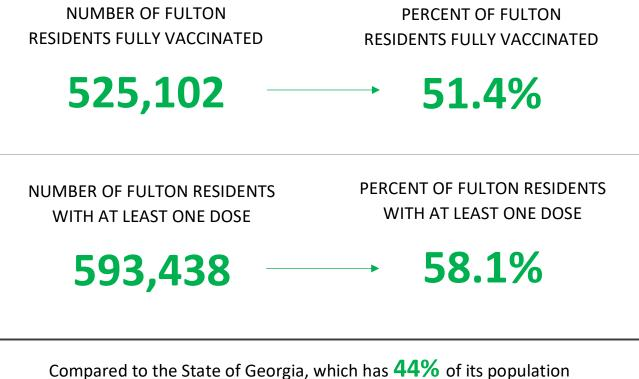


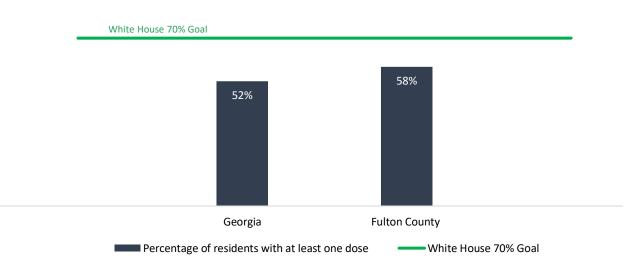
FULTON COUNTY COVID-19 VACCINATION REPORT

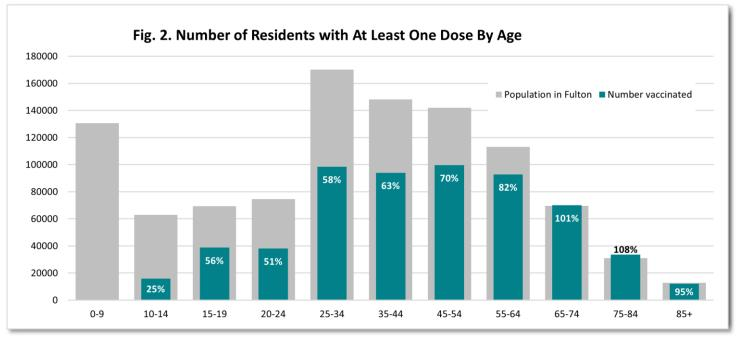
Numbers are based on Fulton population from 2018 Census data.



fully vaccinated, Fulton County is doing better than the state

Fig. 1. Both Georgia and Fulton County are below the White House goal of having 70% of adults with at least one dose





VACCINATIONS BY DEMOGRAPHIC CHARACTERISTICS

Children under 12 are not yet eligible for vaccination. For information on vaccine eligibility and availability, or to schedule your Covid-19 vaccine, <u>click here.</u> Percentages refer to the percentage of age group population with at least one dose. Percentage vaccinated might appear to exceed the estimated number of individuals in a given age group or category. This could be due to increases in current resident numbers versus census estimates, which are based on 2018 census data.

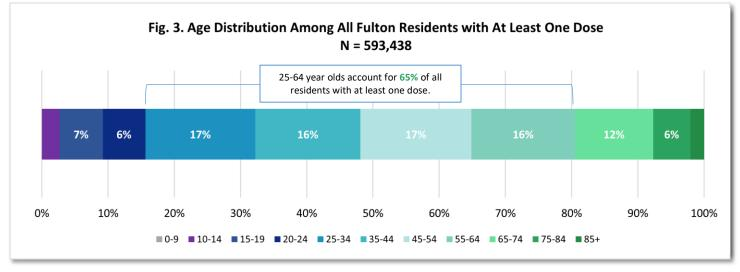
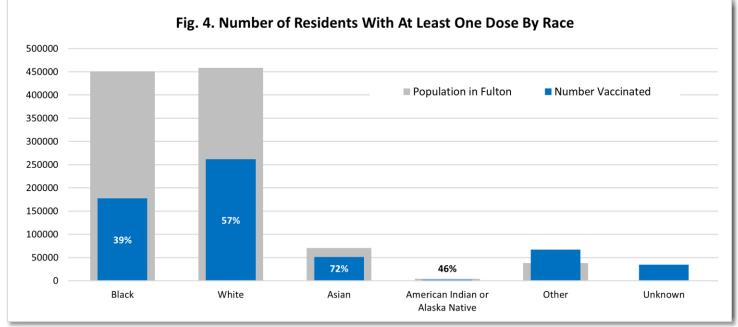
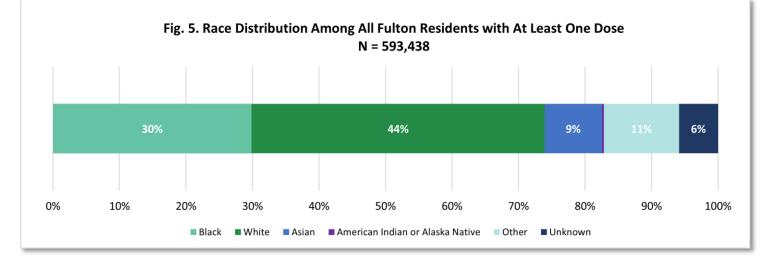


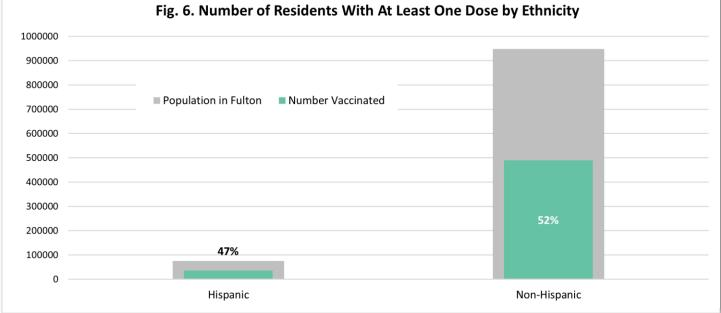
Table 1 - Race	Percent of Fulton Population ¹ (N = 1,021,902)	Percent of Racial Sub- Population With At Least One Dose
Black	44%	39%
White	45%	57%
Asian	7%	72%
American Indian or Alaska Native	<1%	46%
Other	4%	-
Unknown	-	-

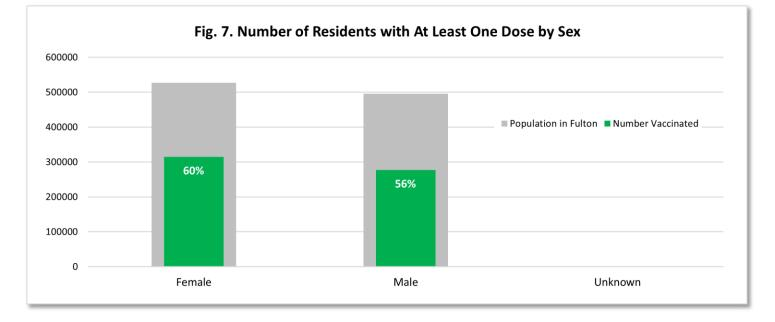
¹Per 2018 Census data.



Percentages refer to the percentage of the racial sub-population that has at least one dose.







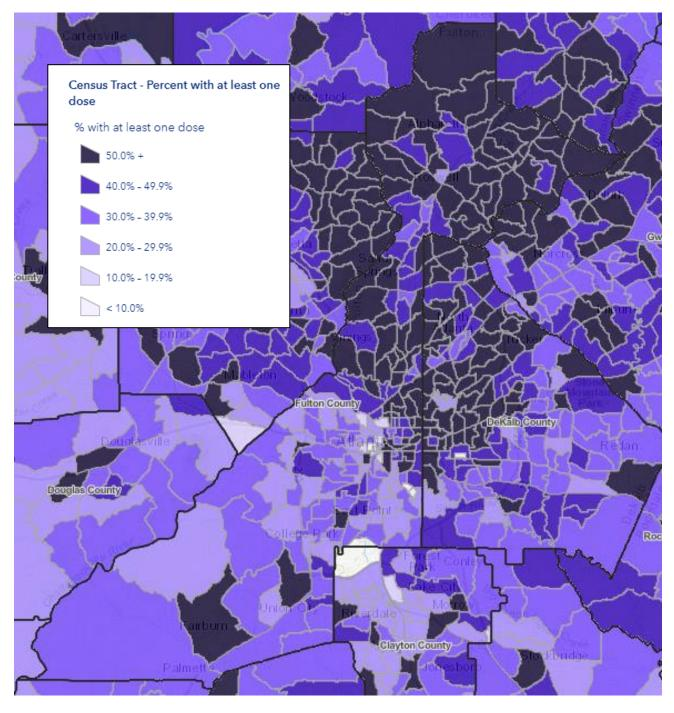
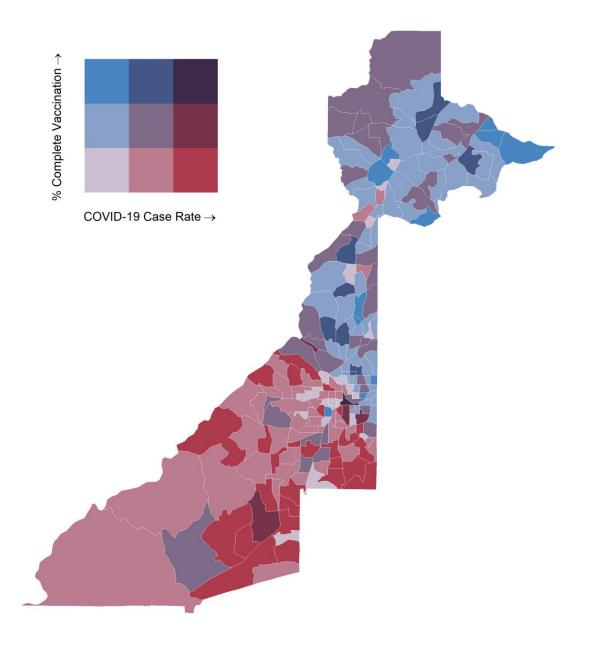


Fig. 8. – Fulton County Residents with At Least One Dose by Census Tract

Fig. 9. Percent Complete Vaccination and COVID-19 Case Rate (per 100,000 population) by Census Tract



<u>How to interpret these colors</u>: The darker the blue, the better. The upper most blue box indicates low COVID-19 case rates and high vaccination coverage. Red is not ideal as red indicates high COVID-19 case rates and low vaccination coverage. Colors in between indicate varying combinations of COVID-19 case rates and vaccination coverage. COVID-19 case rate reflects new COVID-19 cases diagnosed between August 2nd and August 29th, 2021 across Fulton County. Vaccination data from: <u>https://experience.arcgis.com/experience/3d8eea39f5c1443db1743a4cb8948a9c</u>