FULTON COUNTY, GEORGIA

February 2018 FINANCIAL RESULTS Unaudited, Cash Basis



The Board of Commissioners and County Manager have categorized County efforts into six strategic areas. These priority areas are dedicated to achieving the major goals for Fulton County Government. The Office of Strategy and Performance Management oversees establishment of key performance measures for these areas to ensure our performance is continually striving upward.

All People are Safe

Fulton residents expect to be safe at home and work in their communities. This goal includes the justice system – from courts to jails to process cases in a fair and timely manner. These efforts also require Police and Fire rescue services in unincorporated areas to be efficient and effective, and community focused.

All People are Healthy

Creating a healthy community depends on three key factors. Healthy behaviours, the availability and quality of health care, and the environment in which we live all contribute to a healthy population. This goal includes efforts by the County's health department, various agreements under federal and state grants for heath care, our subsidy to Grady Hospital, clean drinking water and sewerage treatment services, and quality of served food.

All People are Self-Sufficient

For most adults and families, self-sufficiency means being able to meet their basic needs without any public or private assistance.

Our Senior Citizen services and various human service programs all contribute to a safe space where the most vulnerable populations can receive the care and community support they need.

Priority Areas Continued

All People have Economic Opportunities

Fulton County plays an important role in creating the right environment to stimulate economic growth and develop an able workforce. Economic Development and transportation planning are devoted to fostering smart growth, while zoning, permitting, inspecting in unincorporated areas ensure planned growth in accordance with sound policies. Human services aimed to lifting economic opportunities throughout the County also increase the employable workforce.

All People's Lives are Culturally Enriched

Arts and cultural organizations, libraries, parks, and recreational facilities have positive economic, social, and quality of life impacts on a community.

All People Trust Government is Efficient, Effective and Fiscally Sound

In order to deliver on the citizen-centric priorities above, Fulton County government must recruit and develop a competent, engaged workforce and maintain a collection of facilities, equipment and technology in a way that enables high performance. These services consist of supporting agencies and administration, along with payments on existing County obligations for growth and expansion.

General Fund 2017 Actual Results vs. 2018 Budget

FY2017 ACTUAL RESULTS

FY2018 FINAL BUDGET

Millage Rate

10.38 MILLS

10.38 MILLS

Revenue

\$460.6 M

\$805.5 M

Expenditures

\$617.0 M

\$672.1 M

Revenue/Expenditures Diff

\$-156.3 M

\$133.4 M

Beginning Fund Balance

\$129.6 M

-\$26.8 M

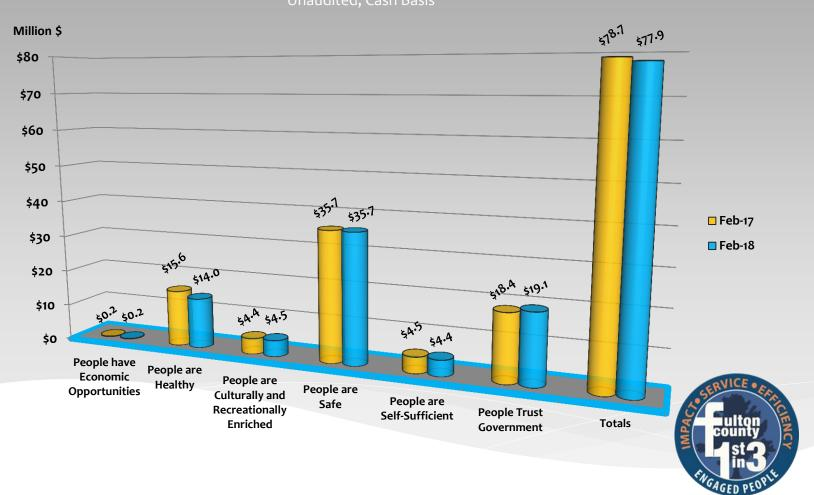
Ending Fund Balance

-\$26.8 M

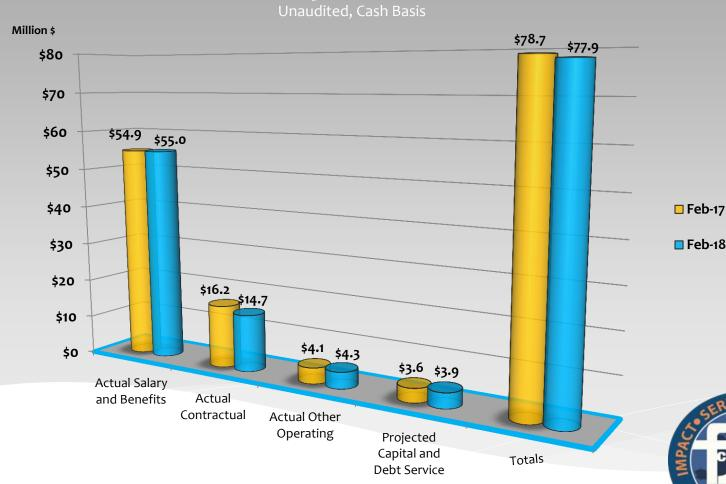
\$106.6 M



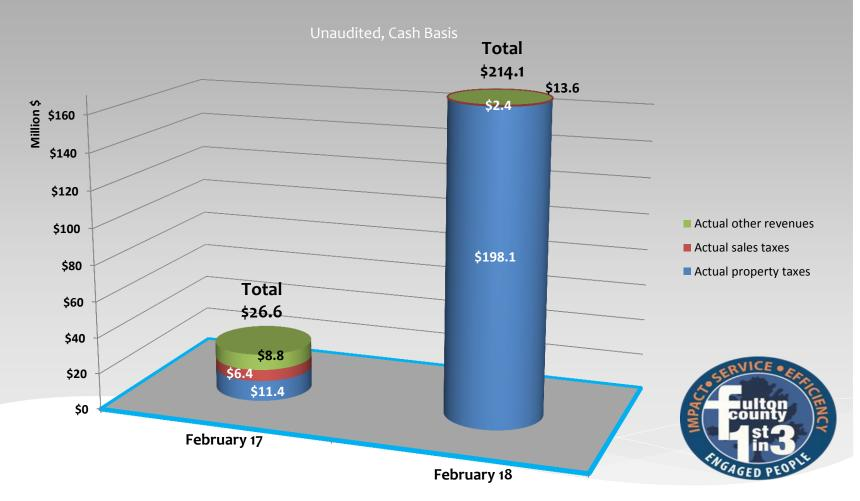
Actual Spending by Strategic Areas-General Fund February YTD



General Fund Expenditures February YTD 2018



General Fund Revenue Summary February YTD 2018



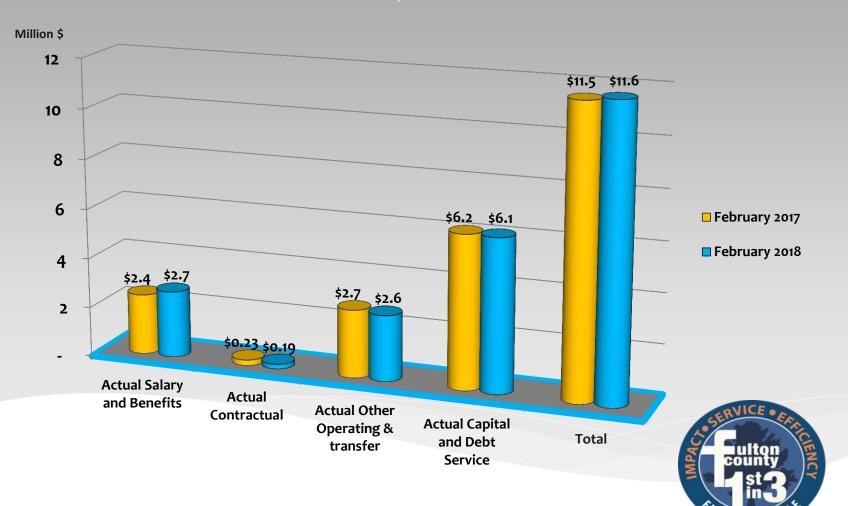
General Fund Revenue Discussion February 2018

Overall revenues in 2018 are higher in the same period than 2017 by approximately \$188 million. This increase is the result of property tax collections being approximately \$187 million higher due to the effect of delayed billing in 2017 which are coming as prior year taxes in 2018.

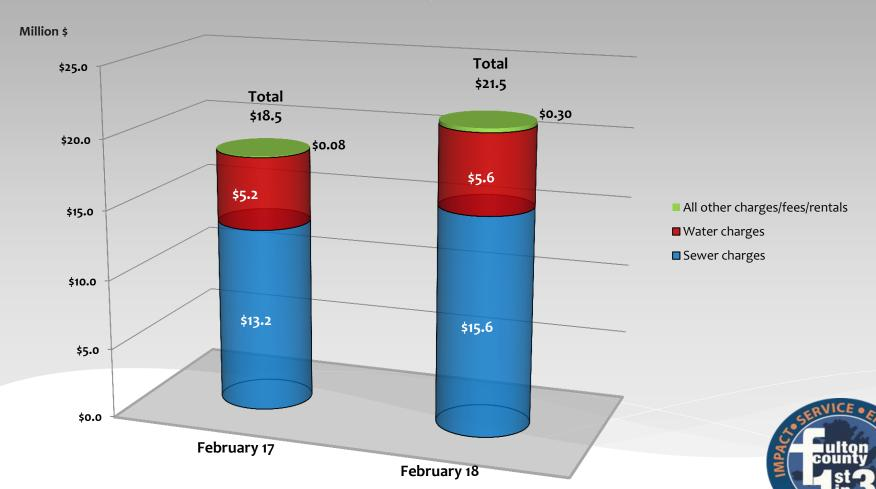
The sales tax revenue number is below last year collections by approximately \$4 million as a result of the incorporation of the new City of South Fulton in the spring of 2017. The lion share of sales tax revenue is now being collected by the City of South Fulton.



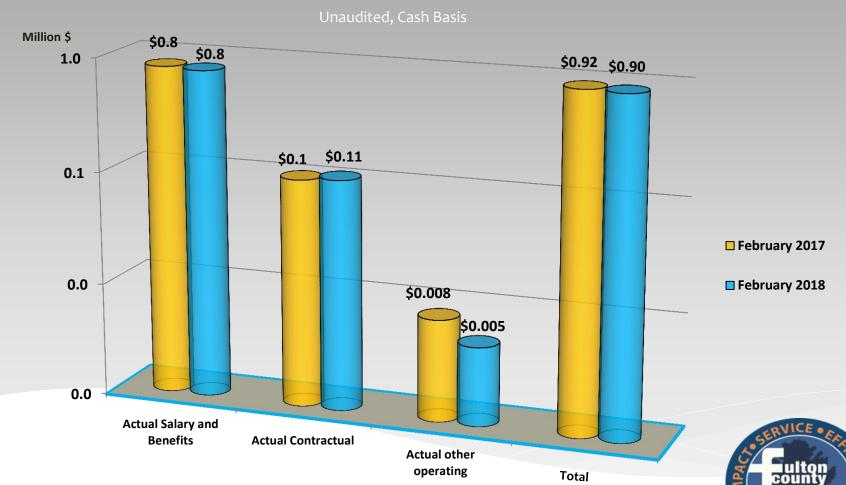
Water and Sewer Expenditures February YTD 2018



Water and Sewer Revenues February YTD 2018



Emergency Services (E-911) Expenditures February YTD 2018



Emergency Services (E-911) Revenues February YTD 2018

