# Fulton County Water/Wastewater 2022 Rate Study Review

Fulton County Department of Public Works

June 28th and 30th Public Meetings





#### **Executive Summary**

- South Fulton Capacity Study projections are proving accurate
  - Demand for projects and system expansions are needed
  - Total \$480 million in projects identified
- Continued revenue/expenses imbalance will create a decrease in capital balance and unsustainable
- In order to prevent a depletion of funds and maintain a steady balance to allow Fulton
  County to continue providing its services as well as fund the projects raised in the
  capacity studies, a rate increase of 5% is proposed for the next 3 years





#### Capital Improvement Program

#### Funded Through Previous Rate Adjustments

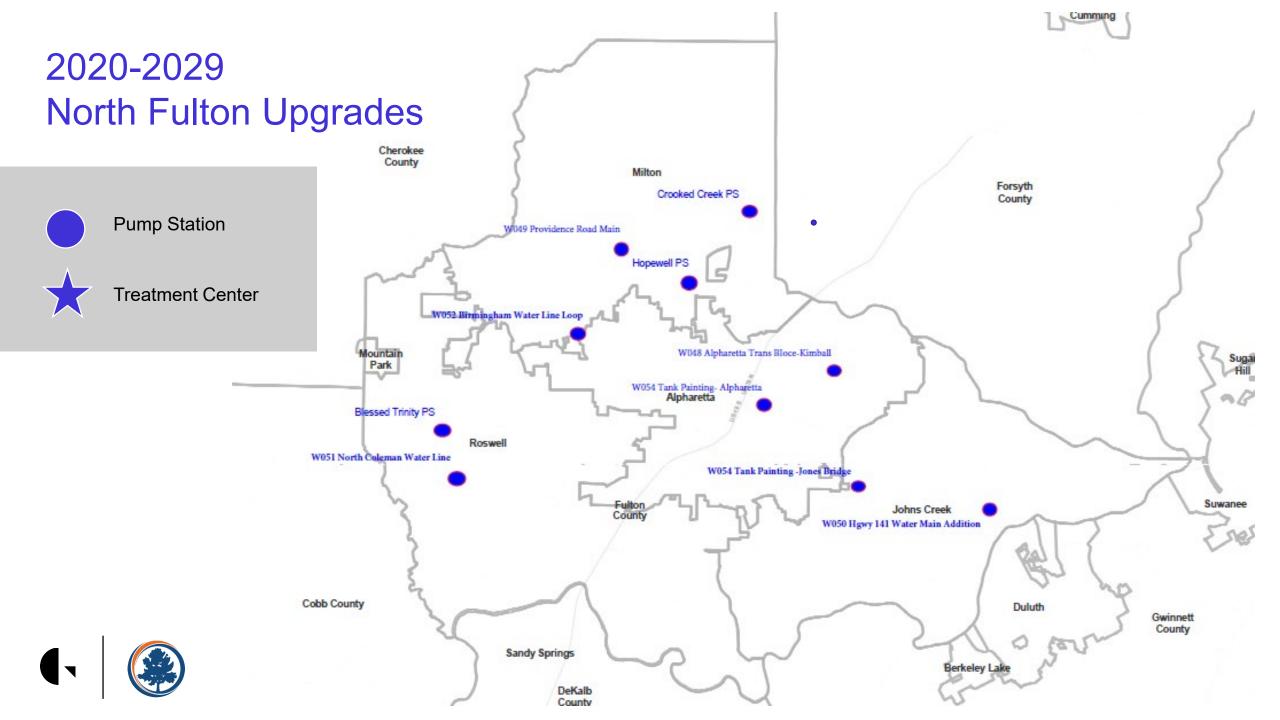
- Little River WRF Replacement
- Bonding for Big Creek WRF Expansion
- Johns Creek Reuse Water Line
- Cobb County Diversion Line
- Camp Creek WRF modernization
- Water Tank painting
- Inflow & Infiltration Response
  - Riverside/Azlea Drive
  - Pine Valley Road
  - Morning Creek

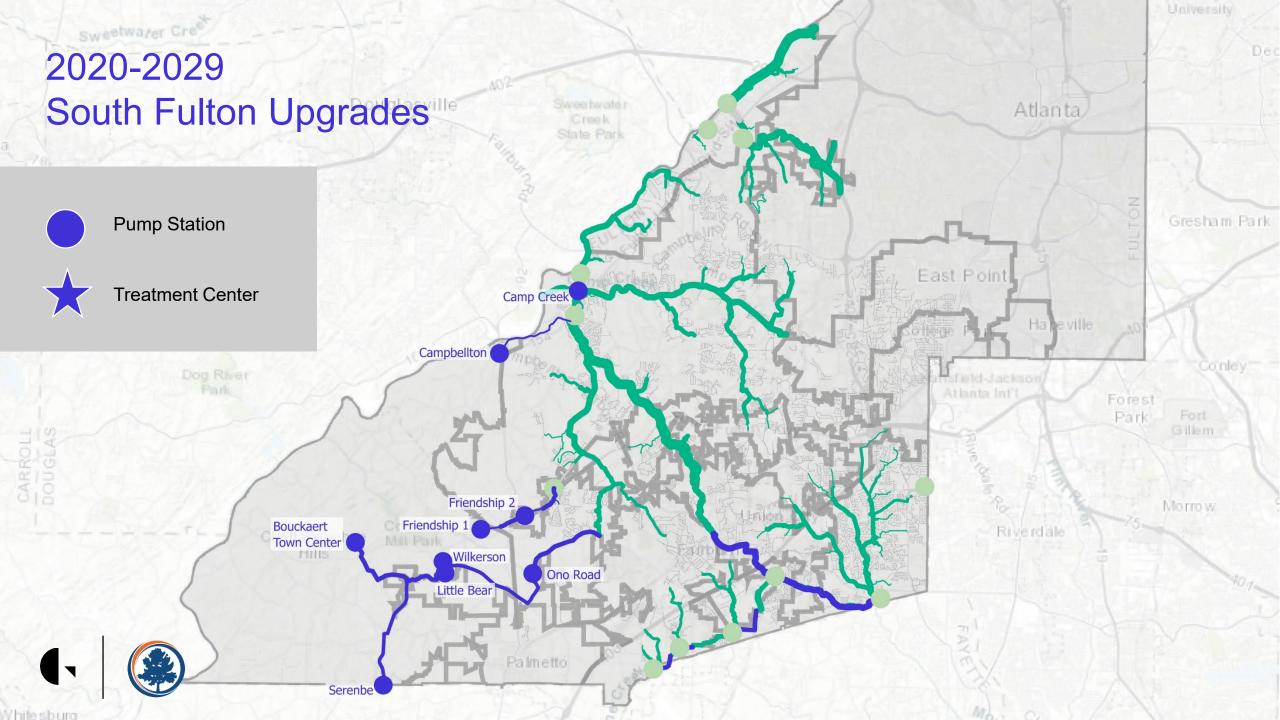
#### Planned Projects with Proposed Rate Adjustment

- Atlanta Newnan Pump Station and Force Main
- Friendship Pump Station and Force Main
- Campbellton Pump Station and Force Main
- Camp Creek, Deep Creek, and Ono Road
   Pump Station capacity improvements
- Preliminary Camp Creek WRF Expansion
   Conceptual Engineering
- Inflow & Infiltration Response
  - Marsh Creek
  - Camp Creek Interceptor

Total Infrastructure Investment = \$490 Million

Total Infrastructure Investment = \$475 Million





#### **CIP Projects**

#### Total CIP:



- Includes Water and
  Wastewater Systems
  projects, as well as Standby
  projects
- Includes projects in both North and South Fulton





#### **Existing Rate Structure**

- Existing rate structure was approved 12/04/2019 (Agenda Item 19-09-07)
- Current 5% rate increase ends
   on December 31, 2022

Direct Customers	2019	2020	2021	2022				
<u>Direct Customers</u>								
Water								
Service Charge (\$/Bill)	\$ 7.99	\$ 8.39	\$ 8.81	\$ 9.25				
Volume Charge (\$/1000 Gal)	See	See Below for Water Conservation Rates						
Domestic Meter Water Conservation Rates								
Tier 1 - Up to 130% of base	\$ 3.36	\$ 3.53	\$ 3.71	\$ 3.90				
Tier 2 - 131% - 200% of base	\$ 4.20	\$ 4.41	\$ 4.63	\$ 4.86				
Tier 3 - Over 200% of base	\$ 6.73	\$ 7.07	\$ 7.42	\$ 7.79				
Irrigation Meter Water Conservation Rates								
Volume Charge (\$/1000 Gal)	\$ 6.73	\$ 7.07	\$ 7.42	\$ 7.79				
Wastewater								
Service Charge (\$/Bill)	\$ 7.99	\$ 8.39	\$ 8.81	\$ 9.25				
Volume Charge (\$/1000 Gal)	\$ 6.38	\$ 6.70	\$ 7.04	\$ 7.39				





## Total Revenues and Expenses (without any additional rate increases)

#### 2023

Revenues: \$200.6 M

• Expenses: \$223.3 M

Debt Service: \$38.5 M

#### 2024

• Revenues: \$202.9 M

Expenses: \$221.9 M

Debt Service: \$42.3 M

#### 2025

Revenues: \$205.1 M

• Expenses: \$219.1 M

Debt Service: \$38.9 M

#### Note:

Annual increases in Revenues result from new customer growth (averaging about 1.5% per year.

For Camp Creek WRF Expansion, expenses will begin in 2026, so it will be accounted for in the next rate study review.





# Previous & Proposed Rate Increases

- This Study evaluated water/wastewater rates through 2030
- Horizon focus is for rate increases through 2025
- Rate increases for 2026 2030 should be revisited in
   2025, with onset of Camp
   Creek WRF Expansion

Year	Proposed Rate Increase
2017	5%
2018	5%
2019	5%
2020	5%
2021	5%
2022	5%
2023	5%
2024	5%
2025	5%





# Impact of % Increase on Ending Capital Balance

- Without a rate increase after 2022:
  - Net Revenue is negative
  - Capital balance depletes
- Rate increase of a minimum of 3% allows the County to maintain a steady balance maintaining O&M services and the routine CIP

4_	
•	

Year	Net Revenue (with no rate increase), \$	Ending Capital Balance (with no rate increase), \$	Net Revenue (with 3% rate increase), \$	Ending Capital Balance (with 3% rate increase), \$	Net Revenue (with 5% rate increase), \$	Ending Capital Balance (with 5% rate increase), \$		
2020	-69.4 M	103.3 M	-69.4 M	103.3 M	-69.4 M	103.3 M		
2021	-46.3 M	57.0 M	-46.3 M	57.0 M	-46.3 M	57.0 M		
2022	-23.5 M	33.5 M	-23.5 M	33.5 M	-23.5 M	33.5 M		
2023	-22.7 M	10.8 M	-15.1 M	22.5 M	-9.8 M	30.5 M		
2024	-19.0 M	-8.3 M	-6.3 M	16.2 M	2.6 M	33.1 M		
2025	-14.0 M	-22.3 M	4.1 M	20.3 M	17.0 M	50.1 M		

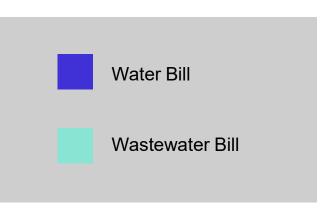
#### **Existing and Proposed Rates**

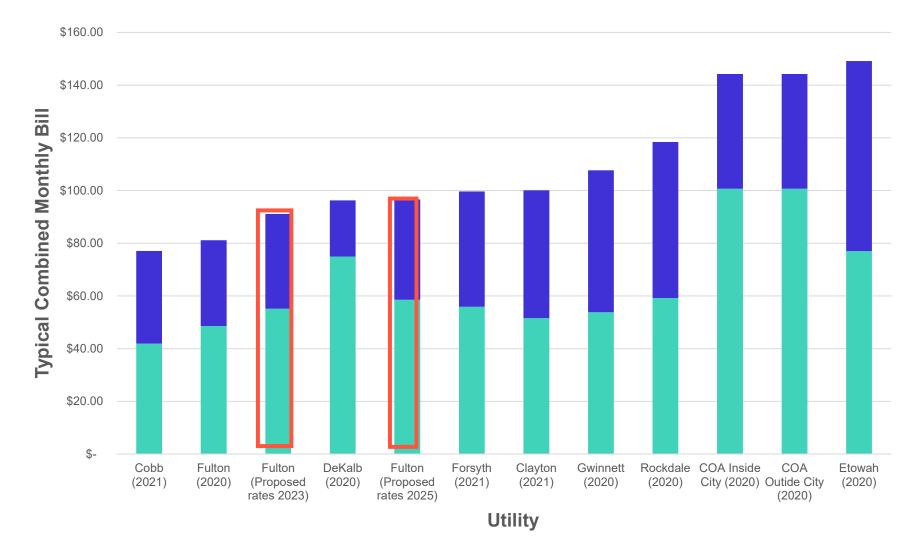
Line		Historical				Projected							
No.		<u>2020</u>		<u>2021</u>	<u>2021</u> <u>2022</u>		2023		<u>2024</u>	2024			
	Unit Billing Rate: 5% Increase Water												
1	 Direct Custome:Service Charge	\$	8.39	\$	8.81	\$	9.25	\$	9.71	\$	10.20	\$	10.71
2	Volume Charge - Tier 1	\$	3.53	\$	3.71	\$	3.90	\$	4.10	\$	4.30	\$	4.51
3	Volume Charge - Tier 2	\$	4.41	\$	4.63	\$	4.86	\$	5.10	\$	5.36	\$	5.63
4	Volume Charge - Tier 3	\$	7.07	\$	7.42	\$	7.79	\$	8.18	\$	8.59	\$	9.02
5	Billng basis/Tier Factor	\$	4.03	\$	4.23	\$	4.44	\$	4.66	\$	4.89	\$	5.14
	<u>Wastewater</u>												
6	Direct Custome:Service Charge	\$	8.39	\$	8.81	\$	9.25	\$	9.71	\$	10.20	\$	10.71
7	Volume Charge	\$	6.70	\$	7.04	\$	7.39	\$	7.76	\$	8.14	\$	8.55





#### Average Bill Competitive Assessment









#### Next Steps

- Last of the Previously Approved 5% Rate Increase January 1, 2022
- Request Approval to Conduct Public
  Meetings on New Proposed Rate
  Increase June 1, 2022 Regularly
  Scheduled BOC Meeting
- Update Mayors on Proposed Rate Increase June 3, 2022

- Conduct Public Meetings June and July 2022
- Present Final Rate Recommendation –

  August 3, 2022 Regularly Scheduled BOC

  Meeting
- Implement New Rate Increase January 1, 2023
- Revisit Rate Analysis to Include Camp
  Creek WRF Expansion Spring 2025



### Questions?



